Supporting Our Students.

JULIE NIELSEN, SUPERINTENDENT KRISTINE SCHAEFER, ASSISTANT SUPERINTENDENT sowashco.org/facilityplanning



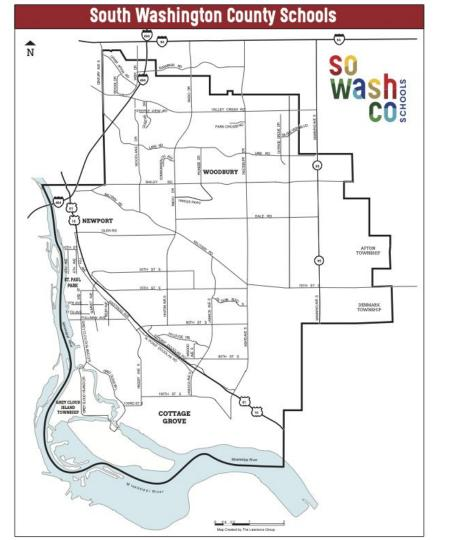
South Washington County Schools

SO Wash CO

OVERVIEW

- The second largest employer in Washington County
- The sixth largest school district in the state
- Nearly 4,000 employees
- Approximately 18,700 K-12 students
- 30% of families living in our school district boundary have school-age children.
- Provide programming for students of all ages: birth, Early Childhood, K-12 and Adult Education





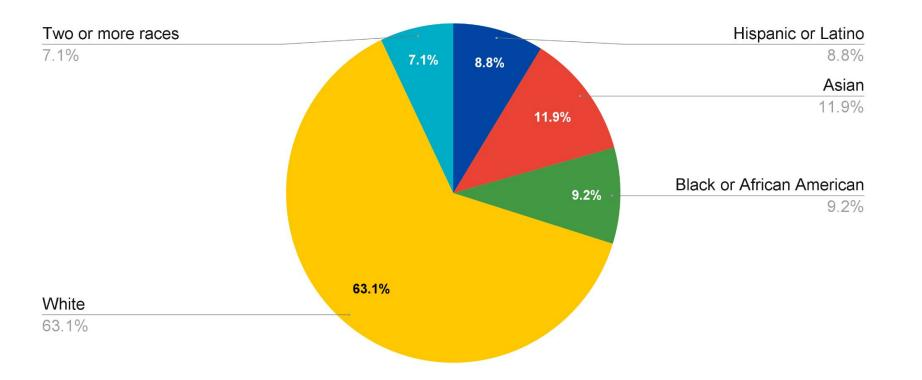


SoWashCo Schools District Boundaries:

- Cottage Grove in the South
- Grey Cloud Island, St. Paul Park and Newport in the West
- Woodbury (South of Tamarack Road) in the North
- Parts of Afton and Denmark Township in the East

Who are We? 2022: 18,994 Students

Minnesota Report Card

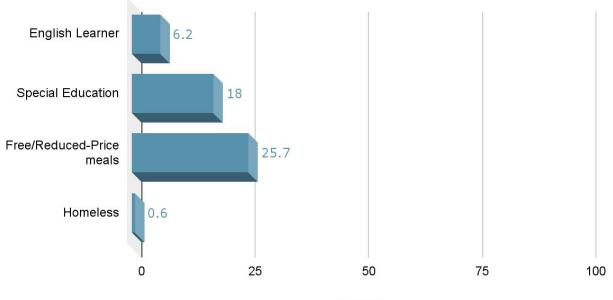


Note: Data are reported by fiscal year based on October 1 enrollment for the most recent year available. The fiscal year is the year in which the school year ends (e.g., 2017 is the 2016-2017 school year).

The Work of the District – Who are We?

Minnesota Report Card

Enrollment by Other Criteria



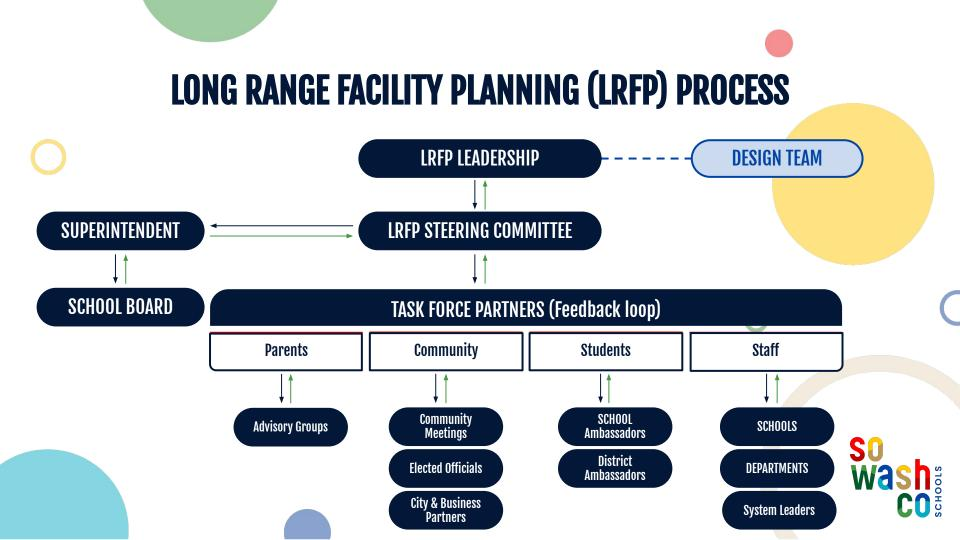
Percent

2022 Bond Referendum In August 2022, SoWashCo Schools asked voters to consider approval of a \$462.6 million bond for construction, renovations and additions to meet the needs of our growing community. The request included:

- Expansion/renovation of three high schools
- Expansion of Oltman Middle School
- Construct new secure entry at three Middle Schools
- Space for South Washington Alternative High School
- Purchase of land for future growth
- Space to accommodate special education (transition) programing
- Renovations to create shared
 learning spaces at five elementary
 schools
- Construction of two elementary schools

- Construct a centrally-located District Service Center
- Expansion of early learning
 programs and services
- Construction of classroom
 additions at Lake Middle School
- Construction of new classroom
 additions at Cottage Crove Middle
- Accommodate early learning, special education and community education programming
- Construction of a satellite
 Transportation space
- Improvements to facilities districtwide







Long-Range Facility Plan Guiding Change Document

- The guiding change document serves to bring clarity to the roles of school board governance and administrator management.
 - The Guiding change document clearly defines:
 - The **current reality** of where we are at 0
 - The results of where we want to be \bigcirc
 - The **unacceptable means** our values Ο and principles that will not be infringed upon during the planning process.

- 2. In August 20 or the updated prioritizes the needs and takes unsuccessful in gaining approval from demographic report. the community for a \$463M bond economic conditions. The referendum. As a result of the bond 2. We will not bring forth a plan district may need to consider referendum in August 2022 not passing, that closes any elementary boundary changes and moving unmet needs still need to be addressed school. students in schools located in schools and buildings across the school district. 3. We will not bring multiple plans forward. were held to gather feedback about the high schools.
- This document serves to bring clarity to the roles of school board governance and administrator management. It clearly defines: the current reality of where we are at, the results of where we want to be and the unacceptable means - our values and principles that will not be infringed upon during the planning process The Current Reality **Unacceptable Means**

bond question for ints at the high schools and	 We will not ignore the current economic conditions, input
schools failed.	from community and staff.
	results of the community
022, the district was	survey or the updated

3. Following the referendum, eight community & Staff listening sessions results.

So Wash

1. In 2015, the l

improveme

elementary

4. The district commissioned a Community survey by Morris Leatherman Company of 500 randomly selected homes in our school boundaries. That survey was completed December 2022. Respondents said any bond referendum package should prioritize safety and security and space needs at the district's middle and

GUIDING CHANGE

Long-Range Facility Planning Process

outside the city where they live. 2. Creation of a funding plan to address the costs of the 5-year Facility Plan which will include Bonding, Lease Levies, and Long Term Facility Maintenance revenue

Results

To utilize information from the

demographic report and input

create a 5-year facility plan that

from community and staff to

into consideration the current

Long-Range Facility Plan Guiding Change Document



Results

- Utilize information from the demographic report and input from community and staff to create a 5-year facility plan that prioritizes the needs and takes into consideration the current economic conditions.
- The district may need to consider boundary changes and moving students in schools located outside the city where they live.
- Create a funding plan to address the costs of the 5-year Facility Plan, which will include Bonding, Lease Levies, and Long Term Facility Maintenance revenue.



Long-Range Facility Plan Guiding Change Document

Unacceptable Means

- SoWashCo Schools will not ignore the current economic conditions, input from community and staff, results of the community survey or the updated demographic report.
- SoWashCo Schools will not bring forth a plan that closes any elementary school.
- SoWashCo Schools will not bring multiple plans forward.

Long Rang<mark>e Facilit</mark>ies Plan Feedback

Input and Feedback

Following the August referendum vote, we gathered input and feedback from families, staff and community member to revise the facility plan.

- Community and staff listening sessions to gather and document feedback.
- Community survey of 500 randomly selected homes in our school boundaries. Completed in December 2022
- Commissioned a new demographic study. Completed in January 2023.

In-person Community Meetings

- Set dates for three in-person community meetings and three meetings with parent advisory groups.
- Set dates for two school bus tours for elected and city officials.







Takeaways from the Morris Leatherman Community Survey

- While residents don't necessarily blame the School District, the property tax climate is very hostile.
- Very low level of residents felt informed about the bond referendum.
- The most common responses among parents that didn't vote were "too busy" or "forgot."

Three reasons for opposition:

- Pandemic/economy/property taxes.
- Lack of a compelling need.
- Disagreement about solution being offered.




Property Tax Increase for.... 2022 South Washington County Schools



Secured Entrances HS Classroom Additions **HS STEM Spaces** MS Classroom Additions **HS CTE Spaces** :59 Performing Arts Space ES Classroom Additions ES Flex Spaces Kitchen/Cafeteria/Restrooms **Additional EL Spaces** EL Playgrounds **District Service Center** :49 **Purchase Land Athletic Facilities** Support Oppose

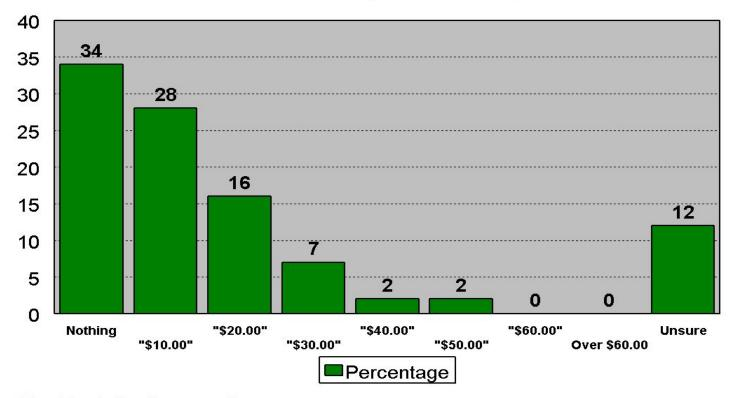
The Morris Leatherman Company





Property Tax Increase for Bond

2022 South Washington County Schools

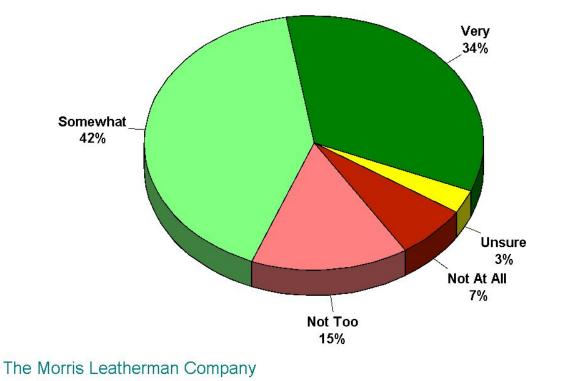


The Morris Leatherman Company

Important to Limit Boundary Change Impacts

2022 South Washington County Schools







Demographic Study

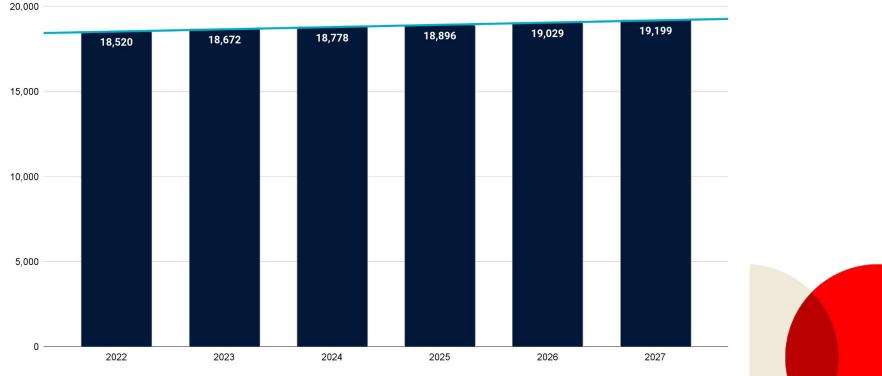
- Demographic Study completed by Hazel Reinhardt looks at projections for the next 5 years (children are all born)
- The study focuses on fertility rate, cohort survival rate and housing data.
- Fertility rate decreasing in Minnesota and in the United States
 - 2020 saw the lowest birth rate in the United States since 1979.
- Decline in births in Washington County, and in Minnesota, will result in smaller kindergarten classes in the next several years.
- Demographer looked at the housing growth in SoWashCo Schools, but said the relationship between housing and K-12 enrollment is complex, noting it is difficult to determine how many students come out of new housing.



Source: Hazel Reinhardt Consulting Services

Projected Enrollment





Source: Hazel Reinhardt Consulting Services

Projected District Enrollment

School Capacity and Projected Enrollment

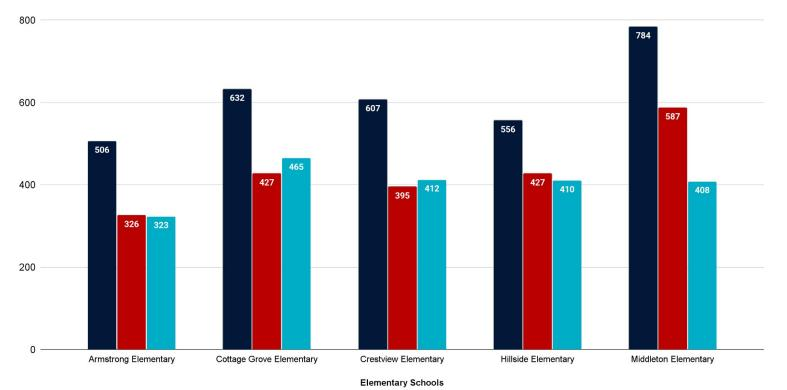


Without Boundary Adjustments

Grade Level	Current Capacity	Current Open Seats	Projected Open Seats (5 yr)	Open Seats with Additions
Elementary	9,989	1,663	1,388 Across 16 Elementary Schools	1,843 Across 16 Elementary Schools
Middle	4,574	414	60 Across 4 Middle Schools	394 Across 4 Middle Schools
High	5,696	-249	-298 Across 3 High Schools	490 Across 3 High Schools

*Capacity is calculated based on the utilization of space for the 2022-23 school year.

Current Building Capacity Current Enrollment Projected Enrollment

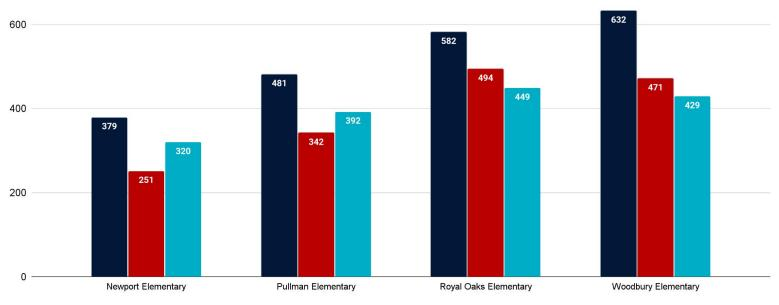


So Wash CO

Source: Hazel Reinhardt Consulting Services

Current Building Capacity Current Enrollment Projected Enrollment



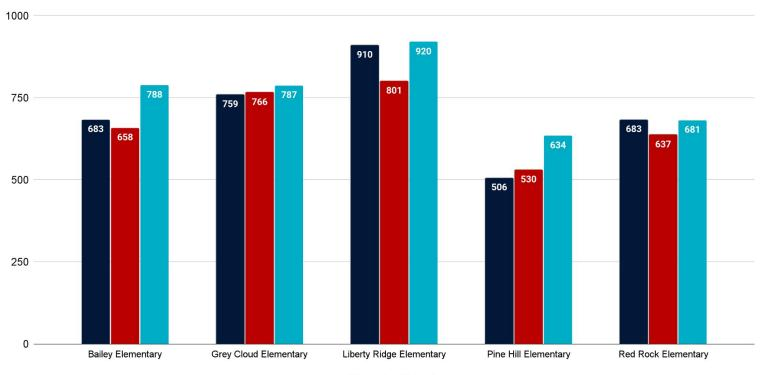


Elementary Schools

Source: Hazel Reinhardt Consulting Services

800

Current Building Capacity Current Enrollment Projected Enrollment

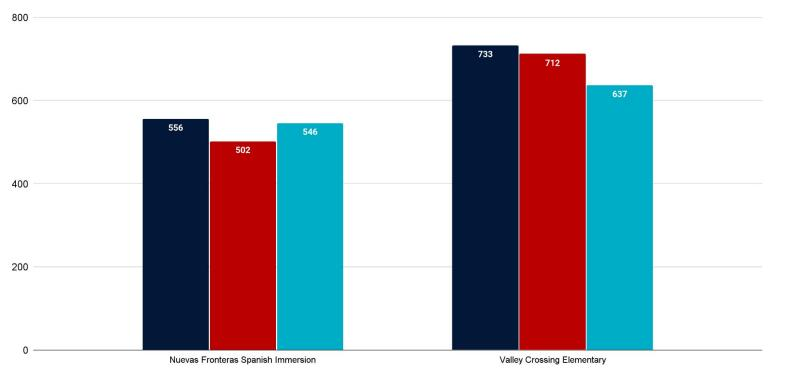


So Wash Co

Elementary Schools

Source: Hazel Reinhardt Consulting Services

Current Building Capacity Current Enrollment Projected Enrollment



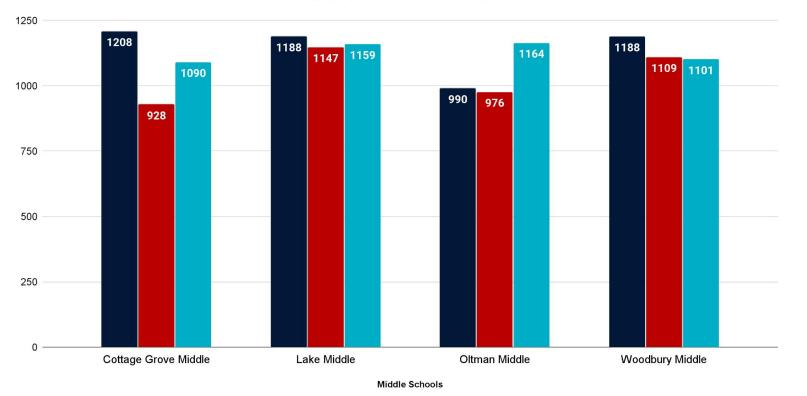
Elementary Schools

Source: Hazel Reinhardt Consulting Services



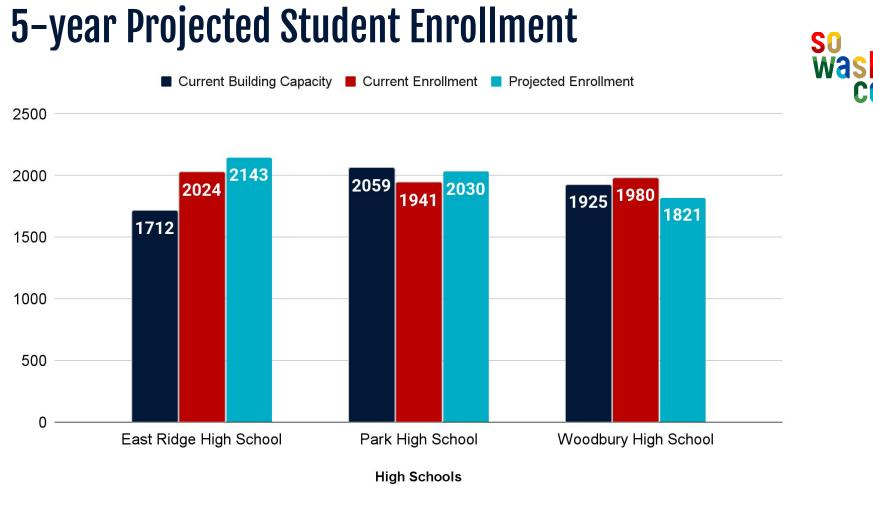
Current Building Capacity Current Enrollment Projected Enrollment

S₀



Source: Hazel Reinhardt Consulting Services

Middle Schools



Source: Hazel Reinhardt Consulting Services

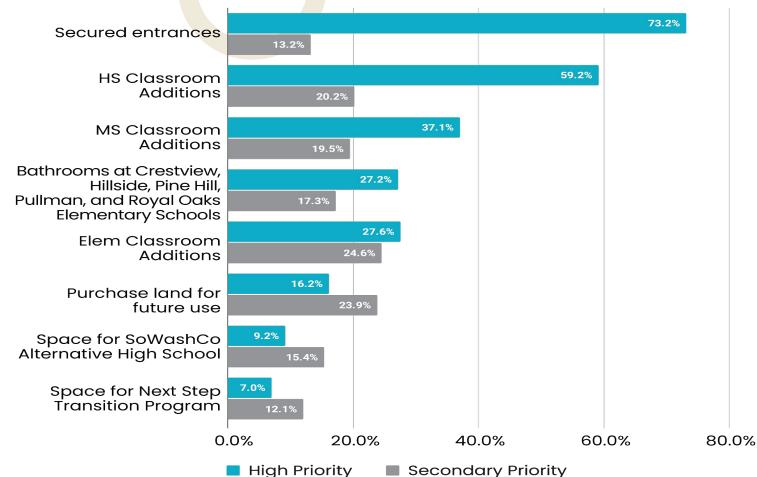
High Schools

5-Year Projections if we do nothing

Currently Over CapacityAt or Over Capacity Within 5 YearsWithin 5% of capacity within 5 years• East Ridge High School• East Ridge High School• Park High School• Woodbury High School• Oltman Middle School• Woodbury High School• Pine Hill Elementary• Grey Cloud Elementary• Lake Middle School• Grey Cloud Elementary• Bailey Elementary• Liberty Ridge Elementary• Red Rock Elementary	_		
 Woodbury High School Pine Hill Elementary Grey Cloud Elementary Bailey Elementary Liberty Ridge Elementary 	Currently Over Capacity		
	 Woodbury High School Pine Hill Elementary 	 Oltman Middle School Pine Hill Elementary Grey Cloud Elementary Bailey Elementary Liberty Ridge Elementary 	 Woodbury High School

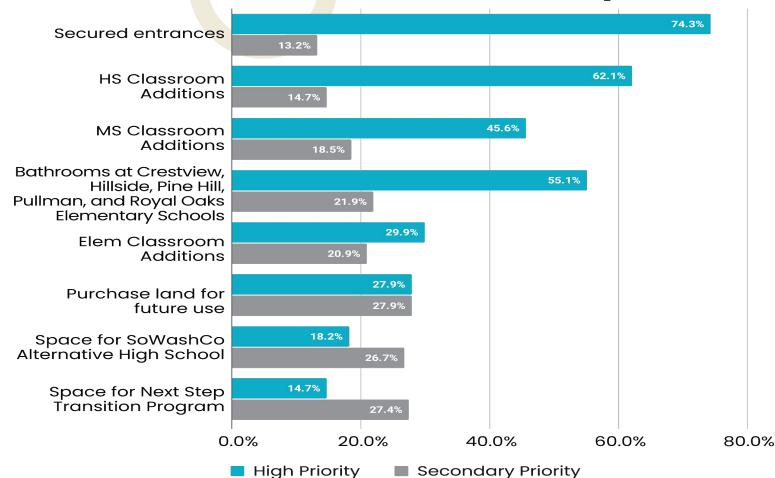


Number of Community Responses



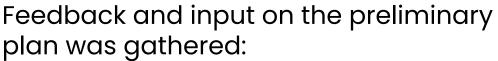


Number of Staff Member Responses





School Board Feedback



- April 6 School Board Workshop
- April 20 School Board Business Meeting
- May 4 School Board Workshop

School Board Summary

During the **April 20** school board meeting, School Board members discussed where they prioritize the items being considered in the new Long-range Facility Plan.

- Security, high school and middle school additions are the highest priorities
- Combining South Washington Alternative High School and Next Step Transition as a high priority with high school additions.
- Combining Lake Middle School additions as a high priority with the other middle school additions
- Utilizing boundary changes to make efficient use of the space in elementary schools.
- Prioritizing the purchase of land to control cost and buy land before it is gone.



School Board Summary

During the **May 4** school board meeting, School Board members discussed:

- If there were any items they would remove from the list of priorities
- Ideas about how the School Board would you like the priorities to be presented to the community.



LRFP Totals: Highest Priority Package

Approximately \$7 a month on median home value

High Priority Category	Approximate Cost Estimate
Construct new secure entry at Woodbury and Park high schools, and Cottage Grove, Woodbury, and Lake middle schools	\$25 Million
Expansion of Oltman Middle School and Renovations at Woodbury Middle Schools	\$30 Million
High School Addition at East Ridge High School and Renovations at Park and Woodbury high schools	\$105 Million

Note: All construction costs are rough estimates, and will be updated as the plan is being finalized.

Safety & Security Enhancements Overview



\$25 Million (approx.)

- Construction of new secured entryways and relocated main offices
 - Cottage Grove Middle School
 - Lake Middle School
 - Woodbury Middle School
 - > Including new bus road and revised traffic flow for safety

• Park High School

- Renovation to consolidate student services space for added visitor security
- Relocation of main office and support services to consolidated location

• Woodbury High School

- Construction of a new secure entry and student services wing
- Realignment of parking lot and service roads to increase pedestrian safety

Expansion of Oltman Middle School & Renovations at Woodbury Middle School



\$30 Million (approx.)

- Construction of *previously-planned* Oltman Middle School expansion
 - Additional classrooms (includes STEM and special education), increasing capacity to approximately 1,300 students
 - Expansion of cafeteria and kitchen serving areas
 - New STEM and special education spaces
- Construction of needed improvements at Woodbury Middle School
 - Remodel existing space (old pool area) for additional educational space

East Ridge High School Addition & Renovations at Park and Woodbury High School




Comprehensive High School Total: \$105 MILLION (approx.)

- East Ridge High School
 - Construction of a *previously-planned* addition, increasing capacity to 2,300 students
 - Cafeteria expansion
 - Construction of additional CTE/STEM/Robotics space
- Park High School
 - Construction of a new cafeteria and kitchen
 - Renovation of CTE/STEM/Robotics space, construction of additional CTE space
- Woodbury High School
 - Construction of a new cafeteria and kitchen
 - Renovation of CTE/STEM/Robotics space, construction of additional CTE space
 - Renovation of media center



Remaining Priorities (Proposed Question 2)

Elementary School Additions	Space for SoWashCo Alternative Learning Center
Elementary Bathrooms	Space for Next Step Transition Program
Land Purchase	Space for Early Learning
Transportation and Operations	Lake Middle School Classroom Additions
High School Multipurpose Practice Turf	



Elementary School Priorities



Elementary School Additions \$31 Million (approx.)

- Construction of classroom additions at schools projected to exceed capacity
 - Bailey, Grey Cloud, Pine Hill, and Red Rock Elementary Schools
- Construction of new cafeteria and kitchen at schools projected to exceed 700 students, but have only two usable gym spaces when third is used as cafeteria
 - Bailey and Grey Cloud Elementary Schools


Elementary Bathrooms \$9 Million (approx.)

- Construction of additional bathrooms at schools only containing a single set
 - Crestview, Hillside, Pine Hill, Pullman, and Royal Oaks Elementary Schools

Alternative Learning Priorities



- Space for SoWashCo Alternative Learning Center (\$20 Million for renovation \$39 Million for new building)
 - Provides CTE space, gym, kitchen and cafeteria
 - Needed space for additional students, including students in grades 9 and 10
- Space for the Next Step Transition Program (\$28 Million for new building)
 - Currently leasing space located in two separate strip mall locations (Cottage Grove and Woodbury)
 - Need space for additional students
 - Combine two locations into one
- Land purchase (\$7 Million)
 - A means to control cost and purchase land for future needs while it is still available.







Small Group Discussion

Are there any items that you would remove from consideration for the

Opportunity for Feedback



Secured entrances and enhanced safety measures at CGMS, LMS, WMS, PHS and WHS (\$25 million)

High School addition and renovations (\$105 million)

Middle School addition and renovations (\$30 million)

Elementary School additions (\$31 Million)

Elementary School bathrooms (\$9 Million)

Land purchase (\$7 Million)

Space for South Washington Alternative High School (\$20 Million for renovation; \$39 Million for new building)

Space for Next Step (\$28 Million for new building)

About \$1 per month for every \$25 million on a median valued home \$409,000



What would you add or remove from proposed Question 1? What would you add or remove from proposed Question 2?

Proposed Question 1	Proposed Question 2
 Secured entrances and enhanced safety measures at CGMS, LMS, WMS, PHS and WHS (\$25 million) High School addition and renovations (\$105 million) Middle School addition and renovations (\$30 million) 	 Elementary School additions (\$31 Million) Elementary School bathrooms (\$9 Million) Land purchase (\$7 Million) Space for South Washington Alternative High School (\$20 Million for renovation or \$39 Million for new building) Space for Next Step (\$28 Million for new building)

About \$1 per month for every \$25 million on a median valued home \$409,000









Next Steps



- Continue to gather feedback on the final plan from staff and community.
- School Board reviews the final plan during the School Board Workshop meeting on June. 1
- June 2-9 opportunity to provide feedback on final plan at sowashco.org/facilityplanning
 - Final approval of the plan, with review and comment, during the Thursday, June 15 School Board Business meeting.
- Pending School Board approval, referendum election will be held on Election Day in November.



sowashco.org/facilityplanning

